

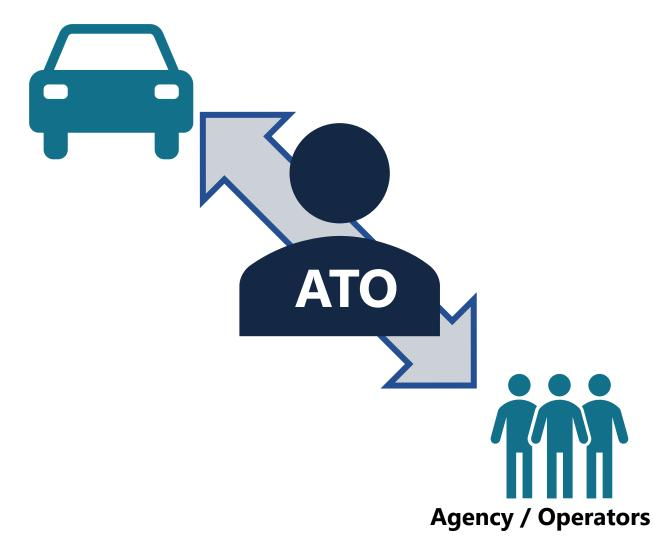
Washington State DEPARTMENT OF ENTERPRISE SERVICES

# DES Fleet Operations Quarterly ATO meeting

NOVEMBER 2023

## THE ATO IS THE CONNECTION

**DES Fleet Operations** 



#### Share the Information

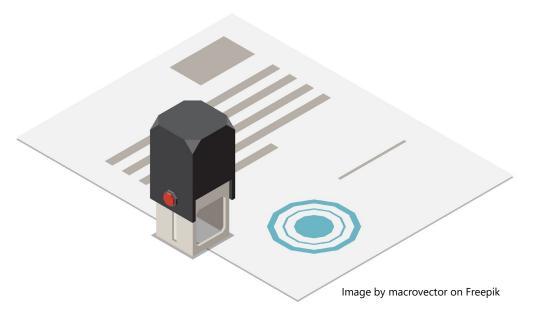
- Fleet receives the information for this meeting from agency, government and industry
- Fleet shares this information to you the Agency Transportation Officers (ATOs)
- Please share this information with your agency and your operators
- You are the only connection some people will have to this information

#### **CYNDI BEVERIDGE**

#### • Contract updates 2024

## VENDOR MAINTENANCE CONTRACT

- Currently the Vendor Maintenance contract is out for bid
- Bidding period closes December 2023
- Award should be made early 2024





## 2024 VEHICLE CONTRACTS

DES Fleet Operations is working with Contracting & Purchasing on contracts for 2024 vehicles

#### MICHAEL PETTY

• Personnel Updates

• Customer Service Journey 2023

## PERSONNEL CHANGES TO FLEET OPERATIONS - TRANSITIONING -

Ē



**Ken Skye** Customer Service Specialist / Transportation DES Fleet Operations

## **CUSTOMER SATISFACTION JOURNEY 2023**

*Thank you for your participation and feedback* 

Interviews have been completed

2024 foci are being developed

Planning for future resolution underway



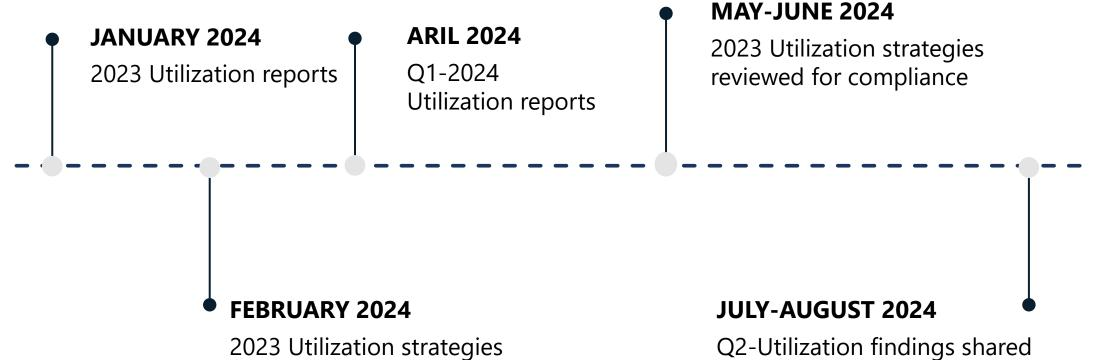
<a href="https://www.flaticon.com/free-icons/marketing" title="marketing icons">Marketing icons created by Freepik - Flaticon</a>



# DAVID BAGNALL

- CY 23-24 Utilization Reporting
- Fuel Tier Rate Adjustments
- ATO Dashboard
- Good To Go updates

## 2024 UTILIZATION TIMELINE



submitted to DES Fleet.

Q2-Utilization findings shared and final reports/notifications prepared.



#### Fuel prices are coming down

Tier rate adjustment planned for 1 Nov will bring rates in line with market fuel prices and fuel usage.

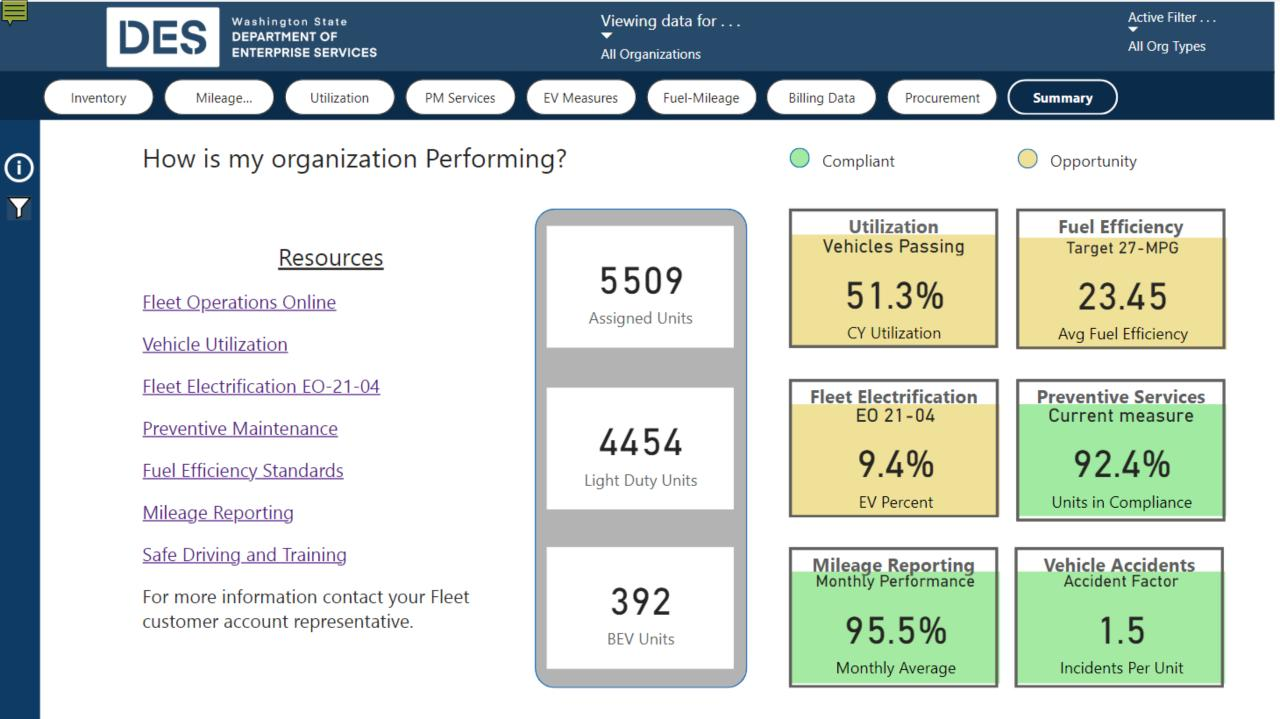
#### Per Mile rate review - Pilot

- Moving to quarterly per-mile rate updates
- Per mile rate changes effective at the beginning of each quarter.
- Severe changes in fuel prices may warrant exceptions.

## ATO DASHBOARD



- Enhanced to align with the DES brand and support agency vision and values
- Improved performance
- Extended functionality
- New look and feel
- Coming Soon Agency Scorecard





GOOD TO GO UPDATES

#### Reminders

- All DES Fleet vehicles are registered with Good To Go and use the pay by plate method of tolling by default
- ATOs can request Good To Go passes at no expense to your agency.
- Agencies that solely lease vehicles from DES do not need an agency Good To Go account.



## GOOD TO GO TIPS

- Toll scanning Tolls scan passes first. In the absence of a pass, the plate is scanned.
- Passes registered on agency account are agency responsibility
- Undercover or confidential plates should be registered with the DES Fleet account.
- Agencies responsible for all out of state tolls. Port of Hood River.

For information about the DES Fleet Good To Go program contact David.Bagnall@des.wa.gov



#### MICHAEL SEIBOLD – CUSTOMER SERVICE MANAGER





mpdispatch@des.wa.gov

360-664-9207

des.wa.gov

## FLEET DAILY RENTAL LOCATIONS



#### **Fleet Operations HQ**

1312 Fones Rd SE, Bldg. 4 Olympia, WA 98504



#### **Capitol Campus**

1129 Washington St SE Olympia, WA 98504



#### **Tumwater Vans**

7510 New Market St SW

Tumwater, WA 98501

Fones Rd HQ Open M-F 7:30am-4:30pm Except Holidays



**2 Different Reservations Systems!** 

Fones Rd - HQ Reservation

Automated Key System Reservation



Automated Key System Open 24 hours a day, 7 days a week

#### NOW AVAILABLE FOR DAILY RENTAL



## 2023 CHRYSLER PACIFICA

- Stow 'n Go leather seats
- Projected 22 Miles per gallon
- Nice updated interior
- USB / phone chargers in seat
- 10.1 Inch touchscreen

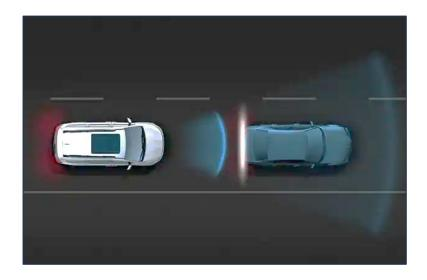




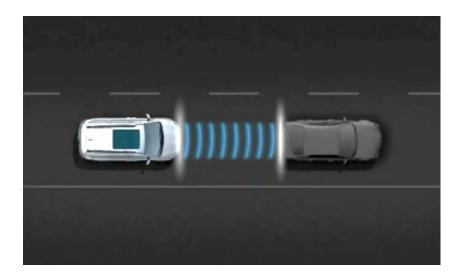


## STANDARD FEATURES





- Automated emergency braking with pedestrian detection
- Blind-spot monitoring with rear crosstraffic alert
- Adaptive cruise control and lanedeparture warning



## SHORT TERM RENTAL REMINDERS

#### Where can you go to reserve a state vehicle?

- By phone 360-664-9207
- Online <u>https://des.wa.gov/services/fleet-vehicles-parking/reserving-or-renting-vehicle/daily-rental-fleet-locations</u>

#### Rental Vehicle pick up -

- Between 15 minutes prior to and up to 2 hours after your reservation start time.
  - After 2 hours, your reservation is canceled, and you billed a \$30 'no show' fee if you don't reach out to us.
- Please take a close look at your reservation information above and be sure that all information is correct.
  - Once your reservation time has started, you will not be able to shorten or cancel this reservation.

For assistance, please contact Fleet Operations at 360-664-9207 or mpdispatch@des.wa.gov



## RENTAL RETURN FUEL CHARGES



#### Fill up or pay up

All gas-powered vehicles are required to be returned to their location with a fuel tank of fuel. If the vehicle is not returned with a full tank of fuel, there will be a \$20.00 charge added to the cost of the reservation.

#### EVs don't need gas!

This is a great option for those with a closer destination and who want to try something new and fun. Yes, you do no not have to charge it up before returning it.

Do your part and choose a more energy-efficient option.

#### WEX CARDS ARE FOR VEHICLES

#### **One card per vehicle**

- Directly tied to the vehicle via license plate number
- Helps to track when any type of fuel is purchased.

#### **Only fuel for that vehicle**

- Should only be used for fuel for the vehicle it is assigned to.
- Do not use for other vehicles, boats, gas cans, etc.

#### Need help, get error message and call dispatch

- Call dispatch during business hours for help in real when card is not reading at the pump
- We can help determine if it is a pump malfunction, operator error, or over daily limit and provide solutions.



# **VEHICLE MAINTENANCE**

#### JUSTIN KYLLONEN- VEHICLE MAINTENANCE







mpmaint@des.wa.gov

800-542-6840

des.wa.gov

## DES FLEET SERVICE DEPARTMENT

Located on Fones Rd in Olympia

Call us to make an appointment

Monday-Friday 7:30am-4:30pm (360) 664-9200

- Full-service repairs/maintenance
- Service loaners and hoteling stations available



## TIRE PRESSURE DROPS WITH TEMPERATURE

# Vehicle Maintenance Tip -

- Colder temps increase the likelihood of tire pressure monitoring system (TPMS) lights coming on.
- Tire pressure goes down as it gets colder.
- Get into the habit of checking tire pressure weekly as winter is approaches.





## SUPPLY SHORTAGES, DELIVERY DELAYS AND NOW... A STRIKE!



- Dealerships and service garages are still slow from supply and delivery issues
- Autoworker strike impacts are prolonging wait times and may have additional supply shortage effects
- Please be patient

## THE SOONER WE GET IT, THE SOONER YOU CAN HAVE IT BACK

Don't wait! Our shop opens at 7:30 AM

- The sooner we can start work on your vehicle, the sooner we can get it back to you
- Drop off vehicles the night before and our shop will start on it first thing in the morning.
- Contact us for details!



## HAVE QUESTIONS?

Something you want to know? Something you need cl Want more detail?

Contact us at <u>mpmail@</u>



Image by rawpixel.com on Freep

# **VENDOR MAINTENANCE**

#### **JARED HIATT- VENDOR MAINTENANCE**







mpmaint@des.wa.gov

800-542-6840

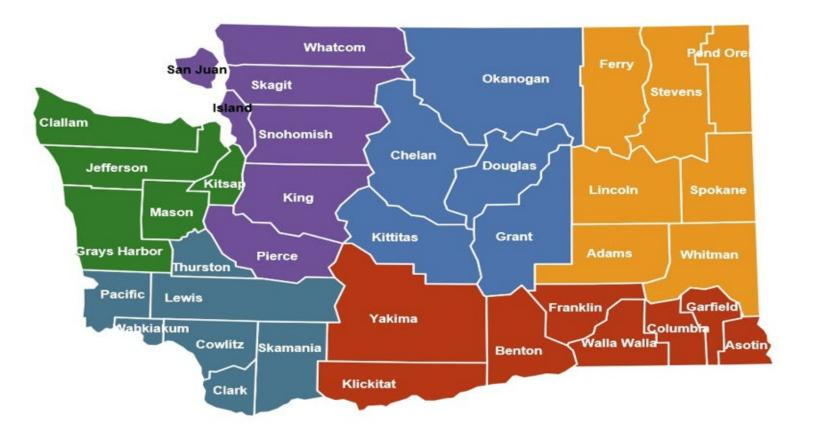
des.wa.gov

# MAINTENANCE REPAIR HOTLINE 1-800-542-6840

- Maintenance and repair billing
- Vendor options and locations
- General maintenance and repair questions
- Repair guidance and authorization
- PM notification questions
- Recall questions
- Roadside emergencies



- \*\* There are specific required vendor contracts for Tires and Auto Glass.
- For tires, call 1-800-542-6840 and they will direct you to the closest contracted (Firestone or Goodyear) vendor in your area. NO STUDDED TIRES TO BE USED PER WSDOT RECOMMENDATION!
- Les Schwab is not an Authorized Tire replacement vendor.
- Safelite is not a contracted glass vendor



Ē

#### GLASS REPAIR CONTRACTS

These Contracts are designed to provide a competitively solicited and awarded procurement solution for agencies and other eligible purchasers to buy Auto Glass Repair & Replacement Services efficiently and cost-effectively.



## WHAT TO DO WITH VEHICLE WHEN BROKEN

#### Call vendor maintenance for direction on where to take the vehicle.

If the vehicle is not drivable, call roadside assistance. The number for roadside assistance is on the green fuel card holder on the key chain of every vehicle.

- If it is after hours and you are located outside Thurston county, have the vehicle towed to the nearest dealer for your make of vehicle. Ford for ford, Toyota for Toyota, etc.
- For tire issues, have the vehicle towed to the nearest Goodyear or Firestone.
- If located in Thurston county, have the vehicle towed to the DES Fleet Operations Automotive Repair Shop.



## VISIBILITY SAFETY

#### Super fog triggers deadly pileup involving 158 vehicles on I-55 near New Orleans



United States

# Louisiana 'super fog' kills 7 in massive car pile-up

Reuters

October 24, 2023 9:43 AM PDT · Updated a day ago

🛛 🗛 <

Louisiana, United States

Driving is an essential skill, but it's easy to take the safety of being on the road for granted. However, visibility – both yourself and your vehicle – plays a major role in ensuring that you drive safely. Whether you're driving in foggy or sunny conditions, making sure you have good visual clarity is paramount for accident prevention and staying safe on the road.

# Washington State Fleet

Accident Procedures



# **STEP ONE -**

## TEN THINGS TO DO AT THE SCENE OF AN ACCIDENT

 Take the CEI pamphlet from the glove box and complete "ten things to do at the scene of an accident".

 There is a CEI pamphlet in the glove box of every vehicle.

- Ten things to do at the scene of an accident
- Don't Move the Injured. Turn off the ignition and check for injuries: yourself, your passengers, then others. Don't move anyone who is injured or complains of neck, shoulder, back or leg pain—all signs of serious injury.
- Watch Your Step. Be careful not to walk into the path of oncoming traffic or into spilled fluids.
- Call the Police. Call the police and request emergency medical help if needed. Report every accident. A police report can challenge someone who changes their story and files a claim against you.
- Don't Move Vehicles. Unless the vehicles are blocking the roadway or endangering oncoming traffic or pedestrians, do not move them before the police and emergency teams arrive. Activate your flashers.
- Take Notes. Record as much information as you can regarding all of the vehicles and people involved in the accident.
- Don't Admit Fault. Never be evasive when questioned by an investigating officer, but don't volunteer any information. And never admit fault to anyone.
- Getting Your Vehicle Towed. Don't let your vehicle be towed by an unknown driver to an unfamiliar repair shop. Don't authorize repairs or other charges on a towing receipt. Follow your fleet policy faithfully.
- Don't Accept Money. Neither accept nor offer cash to settle the daim, regardless of how small. Otherwise, problems that come up later may be at your expense.
- Report the Accident. Promptly report every accident to your fleet representative—no matter how minor. If not at the scene, do it as soon as you are home.
- Before You Leave the Scene. Check your notes, be sure you haven't forgotten anything. The more information you have, the more questions you can answer.



#### ACCIDENT REPORTING PROCEDURES

KEEP IN YOUR VEHICLE, ACCESSIBLE AT ALL TIMES.

COMPLETE THIS FORM BEFORE LEAVING THE ACCIDENT SCENE AND BEFORE CALLING:

1-877-443-5777 Option #4

# **STEP TWO** –

CEI ACCIDENT FORM

•	Fill out the accident form side of the pamphlet
	before leaving the accident scene.

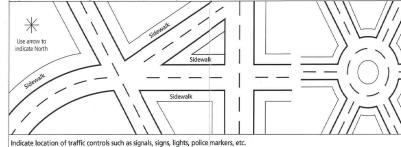
#### COMPLETE THIS INFORMATION BEFORE LEAVING THE SCENE OF THE ACCIDENT.

Driver's License #		State/Prov.	
Driver's License #		State/PIOV.	
YOUR VEHICLE (V-1	)		
Year	Make	Model	
License Plate #		State/Prov.	
Vehicle #		Mileage	
Vehicle ID # (VIN)			
Damage		2	
OTHER VEHICLE OF			
OTHER VEHICLE (V-	2)		
Owner			
Driver		Age	
Driver's License #		State/Prov.	
Address	<b>C</b> (1) <b>D</b>	7	
City	State/Prov.	Zip	
Phone	Maka	Madal	
Phone Year	Make	Model State/Prov	3
Phone Year License Plate #	Make	Model State/Prov.	8
Phone Year License Plate # Vehide ID # (VIN)	Make		8
Phone Year License Plate #	Make		8
Phone Year License Plate # Vehide ID # (VIN)	Make		2
Phone Year License Plate # Vehicle ID # (VIN) Damage	Make		9
Phone Year License Plate # Vehicle ID # (VIN) Damage Insurance Company	Make		8

Cei

Driver		Age	M/F
Driver's License #		State/Prov	6
Address			
City	State/Prov.	Zip	_
Phone			
Year	Make	Model	
License Plate #		State/Prov	f.:
Vehicle ID # (VIN)			
Damage			
Insurance Company			
Policy #			
Agent's Name			
Phone	Fax		

Important: Please fill in diagram below. Show position of your vehicle and other vehicle(s) involved, with direction vehicle(s) were traveling.



Date	Time	Day of week
Street or Highway		
City/County		
State/Prov.		
Weather conditions		
Road conditions		
Traffic controls		
Speed limit	Traveling speed	

#### ACCIDENT DESCRIPTION

			2	
10				
	30			

#### POLICE INFORMATION 🗌 Yes 🗌 No Was a police report taken? Department Phone Report # Officer's Name Badge # Citation(s) issued to you Citation(s) issued to other party(s)

PASSENGERS/WITNESSES		
Name	Age	M/F
Passenger: vehicle 1 2 or 3		
witness: passing motorist pedestrian		
Phone		
		No. 19.00
Name	Age	M/F
Passenger: vehicle □ 1 □ 2 or □ 3		
witness: passing motorist pedestrian		
Phone		
Name	Age	M/F
Passenger: vehicle 1 2 or 3		
witness: passing motorist pedestrian		
Phone		
Name	Age	M/F
□ Passenger: vehicle □ 1 □ 2 or □ 3		
☐ witness: ☐ passing motorist ☐ pedestrian		
Phone		
INJURIES		
Name	Age	M/F
Vehicle 1 2 or 3 or pedestrian		
Phone —		
Hospitalized 🗌 No 🗌 Yes		
If Yes, where?		
Extent of injuries		
Bacht of Infonce		
Child 🗌 No 🗌 Yes Pregnant 🗌 No 🗌 Yes		
Fatality		
Name	Age	M/F
Vehicle 1 2 or 3 or pedestrian	rige	
Phone		
Hospitalized  No Yes		
If Yes, where?		
Extent of injuries		
Extent of injures		
Child 🗌 No 🗌 Yes Pregnant 🗌 No 🗌 Yes		
Fatality		
v		
X		
	Driver's	Signature
×.		

-----

# **STEP THREE –**

# **CALL CEI**

Call CEI

- 1-877-443-5777
- Select option #4
- You will be walked through the rest of the process.

# FOLLOW UP

### You're all done!

- No further steps are needed on your part unless someone (des fleet, CEI, or body shop) reaches out to you.
- CEI or a CEI approved body shop will contact you in two to eight weeks.
- Keep in mind the automotive repair industry is facing backlogs due to personnel shortages, and parts supply chain issues.
- Questions? Email Jared.Hiatt@des.wa.gov

## **VEHICLE MAINTENANCE INTERVALS**



Vehicles will require service at 5,000 MILES unless otherwise noted

Regardless of when the maintenance indicator comes up on the vehicle dash, or what the sticker on the windshield says, we do oil changes at 5,000 miles.

You will receive a service reminder email every 5,000 miles. If you are not getting the reminder email reach out to Vendor Maintenance. 800-542-6840, <u>MPmaint@des.wa.gov</u>



# Desiree Schott – CARS Team Customer Representative

• Reminders

• Deaf resources

## FLEET CARD REMINDER

### Friendly Reminder

Fuel and Charge Cards are vehicle specific and are not to be used for any other vehicle than what is listed on the card.

Fuel Pins are personnel specific and are not to be shared among staff.



## ADDING, CHANGING OR DELETING DRIVERS

				シ	Fleet	Operations - (	Change Req	uest Form				
Send completed form to: mpmail@des.wa.gov ////////////////////////////////////								* = Required for new ad	lditions			
									Vehicle informat	ion used only if a	ssigning or re-assgning a vehi	cicle to an operator
1								Use this for	m to add, remove or chan	ge operator profi	les and to change vehicles as	signed to operators.
Operator information*									Vehicle information		INVERS access	
Action*	Personnel (HRMS / <u>state</u> ID) Number*	First Name*	Last Name*	If DSHS, provide the position/ legacy number (ex. AB17)	Number*	Account Number (if applicable)	Office Phone Number*	E-Mail Address'	Driver License Expiration Date*	M-Plate (if assigning vehicles)	Vehicle location (code if any and address - include county)	Check box if driver needs access to INVERS, the automated key management system
Add New												Add INVERS access
Update												
Remove												
								_				
<ul> <li>Add New</li> <li>Update</li> <li>Remove</li> <li>Add New</li> <li>Update</li> <li>Remove</li> </ul>										nge or c ent syste	lelete drivers em, automat	s from the fleet ed rental syster
Add New Update Remove									• Vehicle re	eassignr	nents and lo	cation updates
Add New									•			cense expiratio / information)

## CHARGING REMINDER



Easy way to ensure you will have a charging station or two on your route:

- Preplan the route
- Check Plug Share to see where correct charging stations are located
- Make sure all charge cards are with the vehicle
- Driver has Fleet Dispatch number
   **360-664-9207**
- For charging station error have driver contact 800 number on charging station
- If card issue occurs and cannot be resolved reimbursement is available

## ATO QUESTIONS – DEAF FRIENDLY RESOURCES

ATO Question from Sharon Caton-Deaf friendly options for things like roadside assistance



### Washington Telecommunications Relay Services/WATRS is a free telephone

service provided by Office of Deaf and Hard of Hearing (ODHH) to ensure equal communication access to telephone services for people who are deaf, deaf-blind, hard of hearing and speech disabled.

This service allows hearing callers to communicate with deaf, hard of hearing, deaf-blind and speech disabled relay users and vice versa.

Anyone wishing to use WATRS should dial 7-1-1 or 800-833-6384. A person with hearing loss or speech disability using specialized telecommunication device or a standard phone may initiate a call.

# ATO QUESTIONS - WATRS



# Washington Telecommunication Relay Services (WATRS) provides many services via 7-1-1 such as:

- **DBS (Deaf Blind Services)** this service is where the users types the message and reads response on a braille display.
- **CTS (Captioned Telephone Services)** this service is used by heard of hearing individuals and requires a specialized telephone with text screen to display the conversation.
- HCO (Hearing Carry Over) this service is useful for individuals who can hear but have difficulties speaking over the phone.
- **RCC (Remote Conference Captioning)** this service is an internet-based video and audio conference call.
- **STS (Speech to Speech**) this service is used for individuals who are speech disabled and require a specially trained communication assistant.
- **TTY (Text Telephone)** this service includes a TTY device and allows the individual to type their telephone conversations.
- VCO (Voice Carry Over) this service is used for individuals who have hearing loss to speak over the phone and receive text response with WATRS assistance.
- VOICE (VOICE) this service requires a specialized equipment and can assist the individual with calls using voice and text messaging.

#### brochure-relay-wa.pdf (hamiltonrelay.com)

### <u> Telecommunication Relay Services | DSHS (wa.gov)</u>

\*Roadside Assistance does not provide direct assistance; however, the dispatch center can connect with all services provided above. \* Services can still be provided once Roadside is on the scene via translator services or phone text options.

## **CARS TEAM**

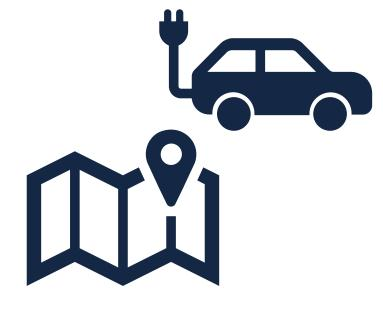
# Nadine Calderon-Dixon - CARS Team Customer Representative

• EV charging – questions and resources

## ATO QUESTIONS – EV CHARGING

### **EV charging tips**

- Before you go, get to know your car
- For long distance trips, charge your car to 100%
- Install charging apps if work phone is provided
- Use mapping tools before your trip
- Locate the right type of charging stations
  - (EVGo / Shell Recharge / Charge Point)
- Get to know your car's battery





https://blog.wa.aaa.com/electric/driving-an-ev-across-eastern-washington/

# ATO QUESTIONS – MORE CHARGING



Using adapters

- Charging cards and adapters are available through dealerships at the expense of the Agency
- Fleet Operations does not currently carry these more information to come

Charging outside of provided networks

- If no EVGo, Chargepoint or Shell Recharge within route –out of network charger can be used
- If you choose to use out of network charging will need to be reimbursed by Agency not Fleet

# ONLINE CHARGING RESOURCES

### https://www.chargepoint.com/drivers

- Finding and using stations
- <u>https://www.evgo.com</u>
  - App install only





<u>https://shellrecharge.com/en-us/solutions/ev-drivers</u>
Find a charger



- <u>https://www.plugshare.com/</u>
  - For all charging stations



## EV CHARGING – OWNER MANUALS / HOW TO VIDEOS

### Ford Mach-E

<u>https://www.ford.com/support/vehicle/mustang-mach-e/2023/how-to-videos/video-library/</u>



### Volkswagen ID.4

<u>https://knowyourvw.com/models</u>



### **Chevy BOLT**

<u>https://www.chevrolet.com/support/vehicle/engines</u>
 <u>-power/ev-charging</u>

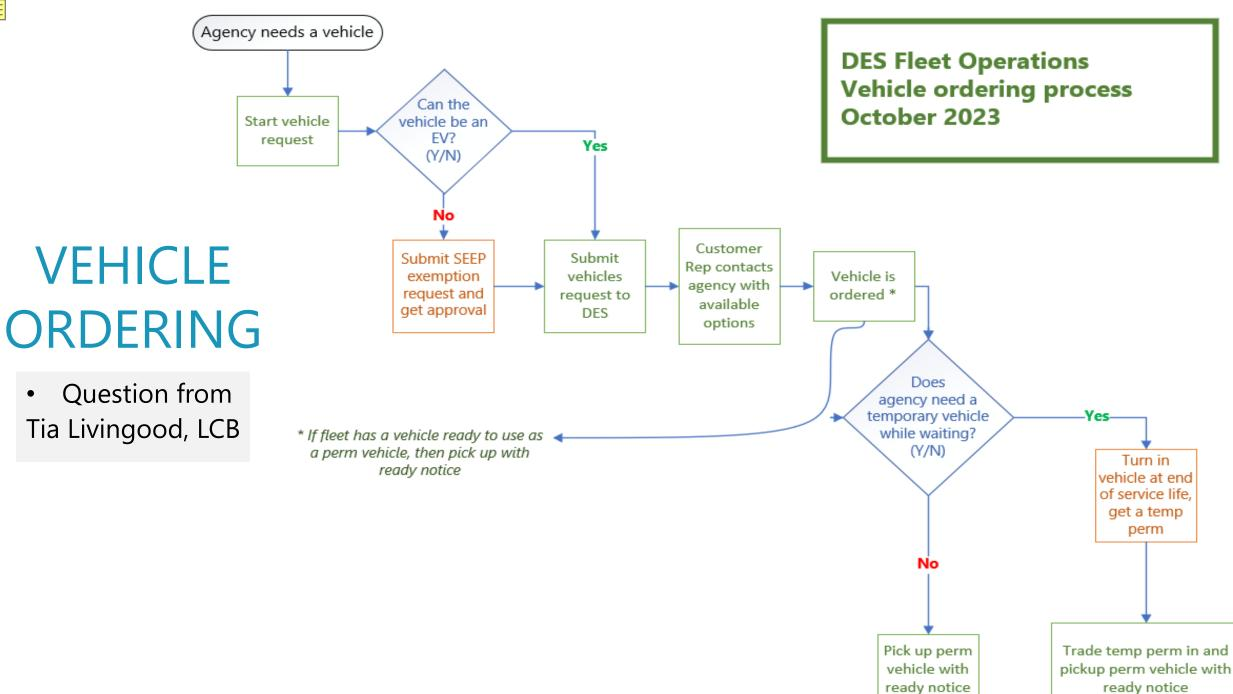


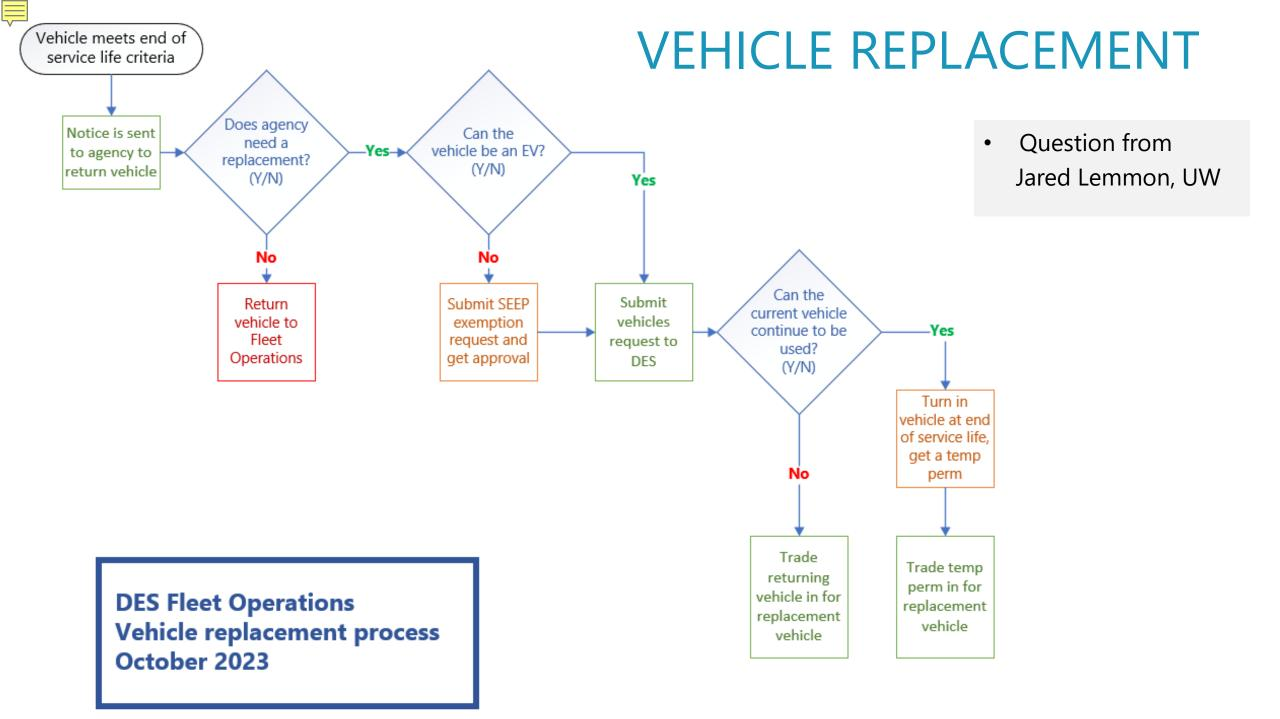
# **CARS TEAM**

### Chris Cantrell

- CARS Team Customer Representative
- Vehicle ordering process
- Replacement process
- Data privacy
- Upcoming schedule







# ATO QUESTIONS – DATA PRIVACY

 Questions from Mike Rathke, ATG



-Procedures for options to turn off, is something being developed

-Office of Data Privacy didn't have an answer, legislature hasn't addressed this yet, the only data privacy laws currently are around health data.

- Modern vehicles use apps, vehicle use, driving preferences and Geo data to improve their products. Some features can be turned off, but not all of them.

-Best practices, be aware the devices you connect to a car gives it access to your data. Limit what you pair to the vehicle if you are concerned.

## ATO QUESTIONS – SEND US MORE

Point out the ATO questions / thank you for those who responded

Tell them to look for next email and to send us your questions for next time

ATO questions to mpmail@des.wa.gov



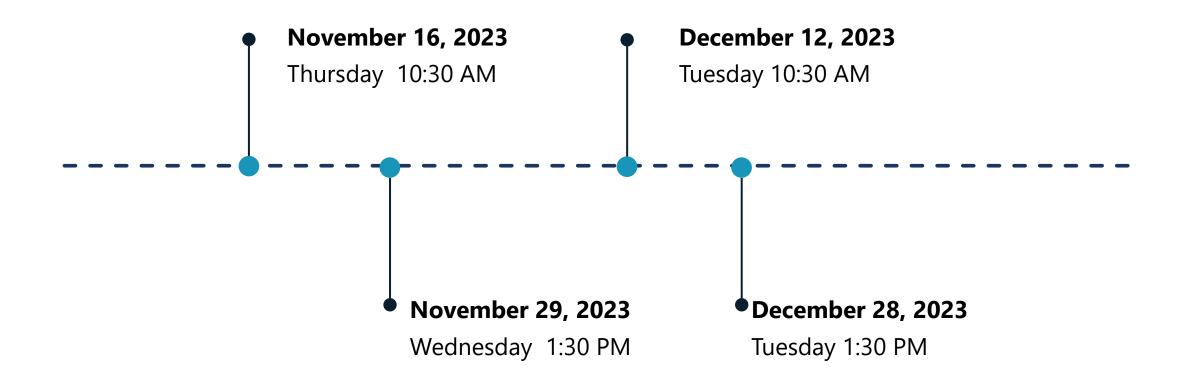


• November 8-10 – Fleet Forward Conference 2023 – Santa Clara, CA

### 2024

- March 20-22 EV Charging Summit & Expo Las Vegas, Nevada
- April 22-24 **NAFA Institute & Expo** San Antonio, Texas
- May 7-10 Government Fleet Expo & Conference Louisville, Kentucky
- May 20-23 Advanced Clean Transportation Expo Las Vegas, Nevada
- August 20-22 Green Transportation Summit and Expo

### UPCOMING VIRTUAL OPERATOR TRAININGS



*For more information or an invite to this training, contact us by email at mpmail@des.wa.gov* 

### UPCOMING QUARTERLY ATO MEETINGS

- Thursday February 1, 2024
- Thursday May 2, 2024





### **QUESTIONS?**

### **CONTACT DES FLEET OPERATIONS!**







mpmail@des.wa.gov

(360) 664-9215

DES.WA.GOV